

PASCAS FOUNDATION (AUST) Ltd ABN 23 133 271 593 Unit 1. 32 Bath Street www.pascashealth.com www.pascasworldcare.com Labrador 4215 Australia Queensland

Bs +61 452 436 227 Em: info@financefacilities.com

20 February 2025

#### **Mobilisation Agenda**

#### Location: It starts here; Gold Coast, Queensland, Australia:

Establishment of global administration with diverse management skills and embracing many nationalities.

Essential are the capabilities to look at the big picture and then drill down to the small delivery detail.

We are to look behind to identify the core and underlying cause; not just a cause but what are the drivers of bringing about causes that generate issues that linger for aeons without resolution.

Example: Democracy is meant to be the panacea of all politics yet it has been universally hijacked.

Papua New Guinea has an electoral process of 'buying votes'. Candidates pay voters from kickbacks that they arrange from developers / builders / manufacturers on the basis that the successful candidate will 'award' them contracts following election, thus capital works costs are highly inflated greatly reducing infrastructure programs throughout the nation. The cycle flows on from election to election – intractably.

Philippines has a limit in how long a president can hold office. But that does not restrict a president's family later holding the same office. In fact, it now appears that two families are set to rotate the presidency, from term to term, between themselves.

Indonesia has a leadership that appears imbedded within a small group of families who greatly profited from a despot some years ago.

Australia has candidates that are frequently grossly unqualified and of insufficient consciousness to even warrant being nominated, yet the people elect these candidates.

Worldwide, hidden controllers install their compromised candidates through the administration of global secret societies. If they can't get the leader they want then they infiltrate the management levels below. London appears to be more than 50% successful in anointing presidents for the United States of America.

Consequently, every facet of commerce and industry is compromised and whole populations are unaware that their best endeavours fail to bear fruit as the objectives of a small number of invisible families impose their covert agendas upon everyone.

All that ails any given society leads back to covert control through many agents engaging false premises – ten ducks in a row but one unverifiable! It is the identification of the falsehood and then revealing the pathway forward that can be embraced so freedom through truth can unfold.

Food	20 Years Ago	Today
Bagel	(3" diameter)	350 calories (6" diameter)
Muffin	210 calories (1.5 oz)	500 calories (4 oz)
Cheeseburge	ar S33 calories	590 calories
Pasta (Spaghetti & Meatballs)	500 calories	1025 calories
French Fries	210 calories (2.4 oz)	610 calories (6.9 oz)
Soda	85 calories (6.5 oz)	250 calories (20 oz)
Theater Popcorn	270 calories (5 cups)	630 calories (1 tub)
Turkey Sandwich	320 calories	820 calories
Pizza	500 calories (2 slices)	850 calories (2 slices)



We look at the food supply coming from thousands and thousands of farmers only to find there are many choke points. Look at the ownership of grain elevators / wheat silos throughout a country. In USA the ultimate control and ownership leads back to the Rockefellers and in Europe it is to the Rothschilds. When you look at the thousands and thousands of different food items in supermarkets you find that they remarkably lead back to around a dozen major food manufacturing conglomerates and then with difficulty you find control and ownership is in the hands of **'The Global Food Cartel – Instrument for Starvation'** https://healthimpactnews.com/2021/unmasking-the-global-food-cartel-is-massive-starvation-and-population-reduction-their-next-move/

"10 to 12 pivotal companies, assisted by another 3 dozen, run the world's food supply. They are the key components of the Anglo-Dutch-Swiss-American cartel, which is grouped around the 2 families (Rothschilds and Rockefellers)."



Again, we each can use kinesiology muscle testing and Dr David Hawkins' Map of Consciousness scale to determine the energy level of factory processed foods, as he did:

 MAP of CONSCIOUSNESS
 MoC.
 calibrations

 Food
 200
 At this level and above food is life enhancing.

 Food, Commercial Category
 192 – 202
 Below 200 is anti-life – negative.

 Food, Commercial Machine-made
 188 – 200
 Energy dense but nutrition poor.

Refining of most foods removes nutrients.

If the food comes in factory packaging, it is expensive and of little nutritional value typically. Fresh from the market is best but better still is the food grown in our home back yards!

FRESH	8	
<b>MUSEIN</b>	D	

185

165

85

As we review the following energy calibrations we note that the more numerous are the processing steps in bringing our food to our tables, the further the energy and nutritional value is depleted.

It goes something like this:

Percolated Coffee / Cappuccino / etc

Black Tea

Corn Flakes

		Calibration
Obtained absolutely fresh	energy level could be, say:	500
Cutting it up or grinding it	process lowers energy level by 100 therefore now	400
Cooking process	lightly stirred fried is best – baking is too long	300
So let's put it in a container and freeze it	drop another 100 points	200

Note: The Map of Consciousness (MoC) scale is based on the common log of 10. A 1 point variation is a 10 fold variation. 10 points is 10,000,000 times increase or decrease in energy. The above reductions are mind boggling drops in food nutrition and energy at each step in the processing chain.

Kindly visit <u>www.pascashealth.com</u> then Library Download, scroll down to Nutrition and click on: <u>Pascas Care Energy Level of Food.pdf</u>

Thus, consumers of factory packaged food are being duped with products of little nutritional value at costs that are unwarranted and diets that are leading to obesity and diverse illnesses.

#### **HEALTH CARE and PHARMACEUTICALS:**

Medical science purports to have identified more than 10,000 different illnesses and consider that they have 'cures' for 500. Medical science cannot identify the underlying cause of any illness nor the pathway to any cure while they do not and will not recognise our spirit body and the role that soul light has in its circulation from our soul to our spirit body then to our physical body and its return back to our spirit body and then to the soul. Emotional injuries and errors of belief that we take on board during our early childhood forming years contaminate and distort our soul-light circulation bringing about issues later in our physical life.

Consequently, there are gross inequities and erroneous platforms and procedures throughout all facets and sectors of the health industry.

It would appear that the pharmaceutical industry in USA is 'untouchable' when it comes to pricing of drugs, yet the rest of world is able to be far more realistic in its costings.

MoC

## The U.S. Accounts for Nearly Half of Global Diabetes Drug Sales

Estimated revenue from sales of anti-diabetes drugs in 2021\*



\* incl. all drugs to treat diabetes mellitus, insulin and non-insulinotropic anti-diabetic drugs

Source: Statista Health Market Outlook

## The U.S. Has the Most Expensive Healthcare in the World

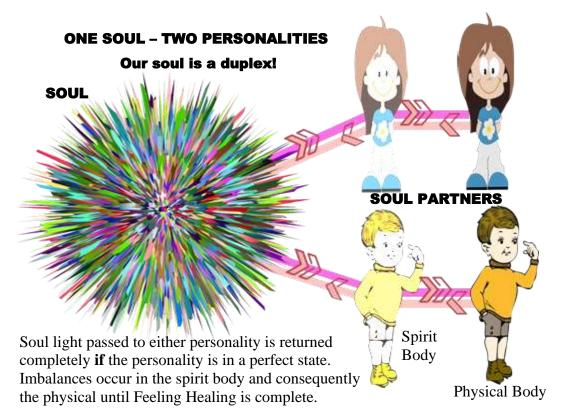
Per-capita health expenditure in selected countries in 2021



Includes government and private/compulsory and voluntary spending Source: OECD

#### **MODERN MEDICINE does NOT CURE**

The disturbance in the pristine wonderfulness of light flowing from our soul through to our spirit body and then to our physical body and its return back through our spirit body to the soul is the underlying cause of all discomfort, pain, illness and disease that emerges within our physical body. This light flow disruption is the cause of miscarriage with a foetus, it is the generator of deformities in a newly born child, it is the generator of childhood illnesses and it is what brings about all of our physical life experiences, including all of our health issues.



Medical scientists, doctors, etc., have catalogued more than 10,000 variations of the same thing. They also note, or claim, that they have 'cures' for only 500 of these diseases. They can and do suppress the symptoms of disease but until we each embrace our personal Feeling Healing then the underlying disruption to the soul light flow will continue to generate the disease or similar.

It all commences with the infusion upon the newly arriving personality of all of the emotional injuries and errors of belief of a child's parents. This is how similar issues pass down from generation to generation.

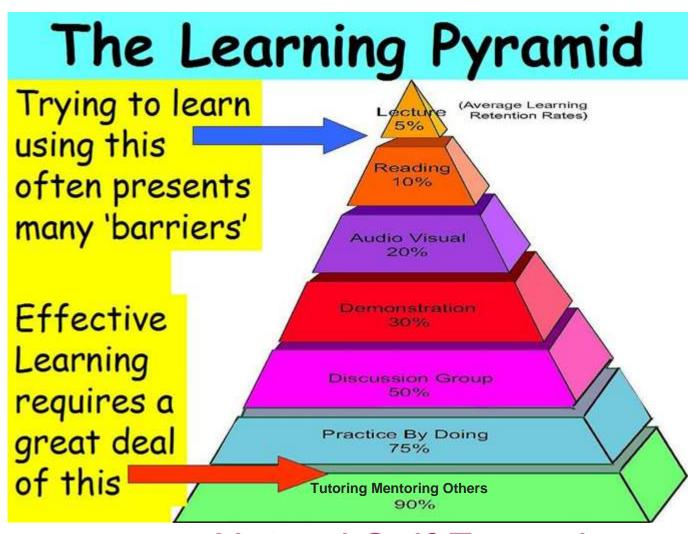
While we continue to live mind-centric and ignore and suppress our feelings, our soul based feelings, which are always of truth and love, then we remain entombed in this cycle of difficulty and limitation. It is time for The New Way, of embracing our feelings and having our mind follow in support, not the other way around as it is now for all of us.

#### HOUSING:

Safe, secure housing is as paramount as universal, open, free, feelings orientated education. Without either nothing can be achieved to advance one's quality of life and consciousness level.

#### **EDUCATION:**

How to keep a population submissive is to make their pathway to finding their potential as difficult as possible. We referred to the Map of Consciousness (MoC) above, it is based on the common log of 10, thus 1 point growth is exponential. By us all having being taught to live mind-centric we are limiting our potential to a ceiling of 499 MoC. Natural love perfection is at 1,000 MoC. To enter the Celestial Heavens then we are over 1,000 MoC having perfected our natural love and embraced our Heavenly Mother and Father's Divine Love. So, we have been covertly taught to live mind-centric and this is our typical education platform – the lecturer at the front of the room!



## 100% retention is Natural Self Epression



#### **CONTROLLED from the MOMENT of OUR CONCEPTION:**

Thus, from the moment of conception we are controlled in a manner that suppresses our true personality and imposes barriers against true individuality, spontaneity, intuitiveness and wonderful progress in our potential.



HIDDEN CONTROLLERS – both in the Physical as well as Spirit
GOVERNMENT – Local, State and Federal plus world governing bodies
EMPLOYMENT – All forms of employment, even when self-employed
RELIGIOUS & SPIRITUAL – These are all centres of control, all promote living through the mind
EDUCATION – The notion of feelings is yet to be recognised at any level sufficiently
PARENTHOOD – Parents have no understanding of Living Feelings First

#### The Elephant in the room is CHILDHOOD SUPPRESSION!

From the moment of our conception we are absorbing our parents' emotional injuries and errors of belief. This continues relentlessly through to when we are six years of age. By then we are reflecting the personality of one or the other of our parents, should they be differing between themselves. Thus, the issues from a generation continue for generation after generation.


This flows through to all segments of society. Our minds are addicted to control, control over others and of our environment. Further, our mind cannot discern truth from falsehood, it is also addicted to untruth. We have all been misguided to live through our minds and to ignore and suppress our feelings. It is our feelings that are always in truth, our feelings are our source of truth.

We are now to consider and embrace living feelings first with our minds following in support.



This is the Great U-Turn!

# Mind Centricity entrapment



#### EARTH CHANGES - ENVIRONMENTAL CHANGES

A tool engaged by hidden controllers has been and still is the propaganda surrounding 'global warming'. Yes, there is global warming, however its cause is not the emission of  $CO^2$  into the atmosphere by human activity.

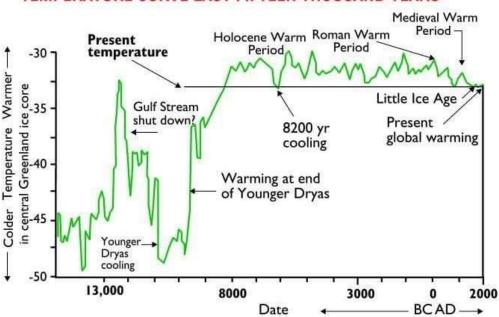
That is correct. Increased  $CO^2$  is increasing food production and is not in any way a threat to anyone!

The hidden controllers' covert agenda has been to reduce the numbers of humanity by a factor of several billions and the tool of starvation is one of their pathways.

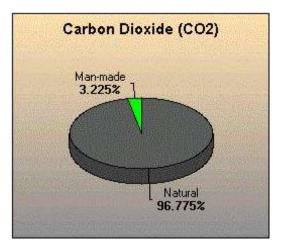
All the people of all the populations are being told that we are damaging the atmosphere causing global warming when the heating is unfolding at and from the core of Earth. Yes, down there in the core of Earth – not up there in the atmosphere! Energy surges transmitted throughout the universe have been absorbed into the core of Earth thus slightly increasing the cores activity and rotation.

Nanna Beth  $-3^{rd}$  Celestial Heaven, John's grandmother: "Also you might like to know, the Earth itself is starting to change its rotation speed and is slightly moving on its axis, thereby causing shifts in surface weather patterns as warming and cooling takes effect, it is just happening in different places than how it has been and these changes are coming from the core that's being affected by greater space changes. There are always massive pressures and forces affecting every part of

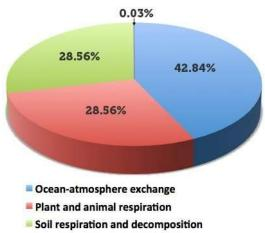
natural creation, and so the world and all space and all that's within it. And as David (Montaigne) points out, observers have observed that things remain the same, or at least seem to be the same, although with minute incremental changes, all of which culminate in periodic, large swift changes. And so humanity is coming into a time of rapid change, and on all levels, not just the physical or spiritual."



#### **TEMPERATURE CURVE LAST FIFTEEN THOUSAND YEARS**



#### Natural Sources of CO<sub>2</sub>

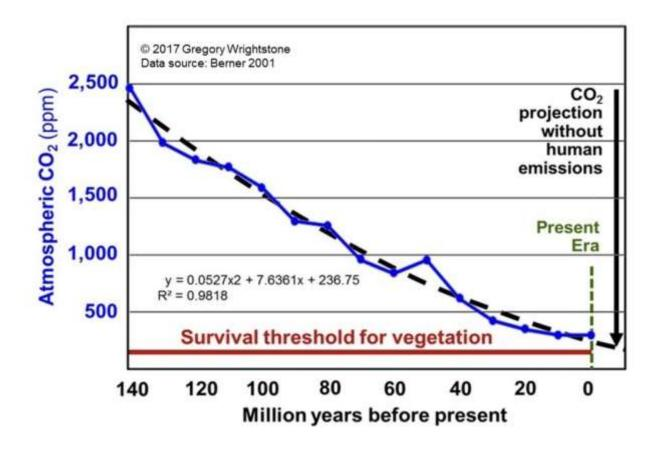



Volcanic eruptions

Paul Noel, research scientist 6 level 2 UAH 2008-2014: You see plants spend a very massive amount of their life energy pumping water into their bodies to make their life work. To do photosynthesis they must breathe in (passively)  $CO^2$ . This is done by opening little openings called stomata on the bottom of their leaves. With these openings exposed water evaporates endangering the plant. Plants, as a result, trade water for  $CO^2$ . The increase of  $CO^2$  in the atmosphere from about 320 ppm (0.032%) to 420 ppm (0.042%) has raised the efficiency of our crops and trees by about 300%. To be plain the  $CO^2$  is an amazing blessing.

#### CO<sup>2</sup> does not warm up the Earth, it cools it slightly.

The proper calculation of this greening is that it has **increased** in efficiency as well and is more than 10 times more efficient than it was. It also covers about 30% more land than it did worldwide. You would have to be a lunatic to want to imagine that this is a bad thing! Air pollution is, for the most part, a thing of the past. The deserts of the world are shrinking! Everything the Environmentalists are telling you about  $CO^2$  is a lie. They are "cooking the books" to tell their lies.





The reality of  $CO^2$  is shown in this graphic. Each of these pots of plants was grown in a carefully identical pot with identical water, light and soil. The only variable was the atmosphere they lived in was very carefully controlled in percentage of  $CO^2$ . The simple fact is that below 200 ppm in this experiment the plants were unable to fruit, thus any plant grown about 150 ppm  $CO^2$  or below would go extinct. It is impossible to sustain life without plants, so this is the death of life on Earth.

The wish to stop the rise of  $CO^2$  is historically ignorant, geologically stupid and amazingly foolish for the future of life on Earth.  $CO^2$  is life and the Earth didn't overheat from it at nearly 1% (which is probably impossible to reach if we burned all carbon based fuel sources up). By the way, levels up to 1% commonly occur inside occupied buildings. Levels up to 3% are tolerated inside submarines at times. The reality is that human beings work well with  $CO^2$  and any fears of it are nonsense.

**Desertification by 2050:** The trends are in the opposite direction. The most likely scenario is that about 30% of the Gobi Desert will be step land or forest and the Sahara Desert will be about 15% reduced. There will be some gains in the Saudi Desert area with it being a few percent reduced. Deserts are shrinking, crops are increasing, Earth is greening, and fertiliser need is decreasing. If this trend continues Earth will be more hospitable in 2050.

Kindly go to <u>www.pascashealth.com</u>, then Library Download page, scroll down to Corporate Foundation Documents, and click on to open:

Pascas WorldCare Earth Changes Environmental Changes.pdf

#### What will make people realise the truth about anthropogenic global warming?

https://www.quora.com/ 23 February 2023 Paul Noel; Former Research Scientist 6 Level 2 UAH (2008–2014) University of Alabama in Huntsville:

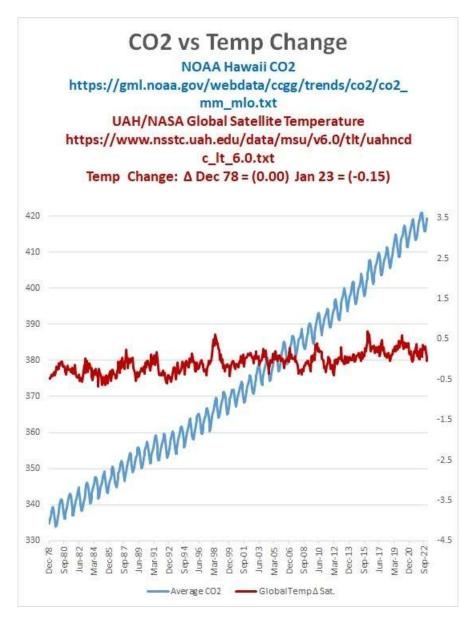
There is no anthropogenic global warming! It doesn't exist. Scientists use the word "anthropogenic" in referring to **environmental change caused or influenced by people, either directly or indirectly.** 

Here is the hard core data on the Global Satellite Temperature vs Global Warming Data.

There has been no significant change in temperature (Noise level) and there has been a big run up of  $CO^2$  the two are not related. Sorry you can see the whole claim right here.

#### Yes, what will make you realise the truth that there is no Anthropogenic Global Warming?

This is from December 1978 to January 2023 Data! Live and hot off the websites! NOAA Hawaii Observatory and UAH Satellite Data. UAH processes the Satellite data from NASA under contract directly. This is the source!



The CO<sup>2</sup> went up and temperature ignored it!

#### RELIGIONS

We have mentioned that the Rebellion commenced 200,000 years ago and then the Default followed more than 38,000 years ago and that is now to end. The commencement of the ending was through James Padgett with around 250 Celestial Spirits writing through James Padgett commencing on 31 May 1914 and concluding in 1923. Since then there has been The Urantia Book (TUB) 1925 to 1935 and the most important of writings are those through James Moncrief commencing 2002. Other writings complement these works. Amongst these Celestial Spirits with their messages have been Matthew, Mark, Luke, John, Paul, Peter, Judas, Mary Magdalene and Jesus. They have each commented on the writings attributed to them in the New Testament, they have addressed errors and major omissions. These are now collated and added to the New Testament documents, kindly go to <u>www.pascashealth.com</u>, then the Library Download page, then scroll down to Medical – Soul Condition & Health and click on to open:

- Bible New Testament Matthew Peshitta Lamsa.pdf
- Bible New Testament Revelation Mary Magdalene.pdf
- Bible New Testament Review Part I.pdf
- Bible New Testament Review Part II.pdf

As the doors open to factual information and we are able to discern the realities of deception, however slight it may be, we can stand back and see that all platforms and long held understandings have been distorted to hold us in a restrained condition for the objectives of hidden controllers.

Truth is always the same, so then why have we around 3,400 significant religions and with their minor denominations we have some 50,000 options of the one truth to choose from? All of them lead us to be mind-centric and none embrace living through our feelings and so, we are not provided with guidance to expressing our feelings and Feeling Healing. The availability of Divine Love was introduced to us by the presence of Jesus and Mary Magdalene, yet that knowledge was lost at the time of the Nicaean Council in 325 CE. The availability of Divine Love was reintroduced through the Padgett Messages (1914 – 1923).

Firstly, consider discovering the truth of your emotional pain through Feeling Healing. Secondly, consider longing for our Heavenly Parents' Love as you progress with your healing. Primary and most important readings are the writings of James Moncrief. Then consider the Padgett Messages, and then The Urantia Book.

#### TRANSITIONING HUMANITY

As we consider the needs of a community, and consequently that of a nation, we are to look behind their traditions, customs, norms, practices and ethnicity. We are to discern their psychic barriers. We are to look to their past, their history and migration patterns, including currently. As we get to know each other then we can better tailor and communicate what we are to share.



When we are to look at food security, we are to look at the environment of the region which the nation may be within. When we look at water security then it is not limited to the boundaries of the nation. We are to look at the whole region of the water catchment and all of its downstream involvements. Thus, we are to engage with all the nations involved, its people and consider all aspects of what and who is involved.

Presently, the war between Russia and Ukraine (2022-2025) has disrupted something like 18% of the grain distribution around the world. However, the grain distribution from Russia and Ukraine is greatly affecting food security throughout Africa which is the most food insecure region in the world.

Food Incorporated Stewardship for Hunger (FISH) is a global operation addressing food security. Water is a prime issue. Potable water is incredibly important – it is the foundation of life and living.

Localised solutions on anything we consider is not enough. Solutions must bloom out and be consistently providing the pathways for the neighbours until the neighbourhood is all of the world's population.

Pascas Foundation (Aust) Limited mobilisation agenda is universal and though it focuses upon key sectors of service, nothing is excluded.

From education comes all that is beneficial to humanity. Education and health services are prime considerations for Pascas.

Inadequate housing: Pascas has focused upon housing for domestic violence victims which embraces homelessness. Inadequate housing involves the provision of potable water, clean power and communications including access to internet which is now universally important for education.


Thus, the needs of any family within any community, within any state or nation, all around the world, becomes a consideration that Pascas and its associated entities may contribute to resolving.



Presently, year 2024, governments around the world spend more than US\$2 trillion on military, yet they cannot find US\$50 billion for humanitarian aid.

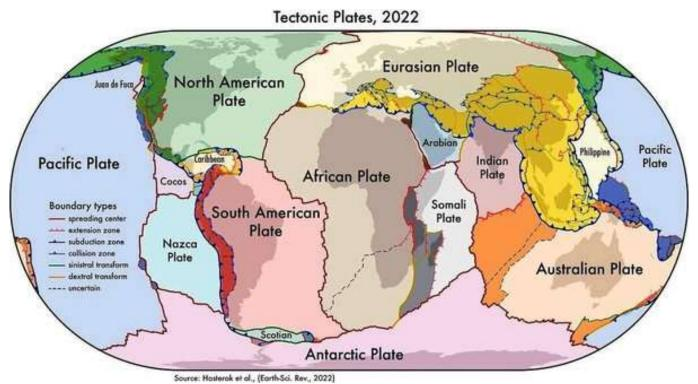
Should this priority in spending be reversed, then most of what ails society would be resolved.

Yet the world presently appears to be marching lockstep to the tune of World War III unfolding.

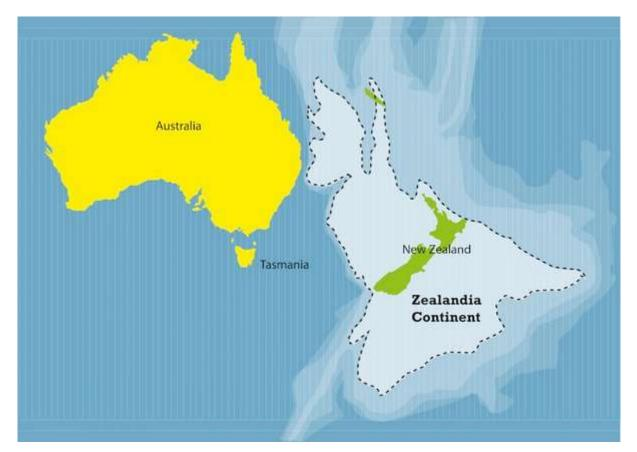


Violence is never Justified

Never is hatred, nor discord, nor war among men justified – no matter what the cause – and if men will only learn the Truth there will never exist such feelings or acts. Militarism is all wrong. Jesus 25 December 1915 Pascas Foundation supports the development of emergency services that are to be readily deployable anywhere in the world at any time. These are units that would be engaged in normal commercial applications throughout commerce on the understanding that the equipment and people engaged in their operation would be available for transfer to where they may be required on almost no notice. The boundaries of tectonic plates bring about the greatest emergency response demands.



Lurking in the shallow waters of the Pacific Ocean is the potential for the surfacing of a future continent. This maybe likely to unfold as a consequence of a poll shift and associated Earth change events.



#### PASCAS FOUNDATION (Aust) Limited

Considering each Pascas Foundation (nation / region) Ltd engages on average with 25 million people then 320 separate Pascas Foundation entities would be established to support 8 billion people. At a program budget of around US\$3.125 billion each for the first five years, this is already a **US\$1 trillion agenda**.

#### **GLOBAL ADMINISTRATION – HELP OFFICE:**

Executive directors – those with an overall understanding of Pascas and what it is to deliver. Executive administration team – able to manage all aspects of Pascas worldwide. Economist and researchers – each nation and their people are to be understood. Compliance, Investigation, Audit (CIA) squad – good behaviour is rewarded. Public relations, marketing, communications and promotion. Graphics development. Proofing, editing and finalisation of Pascas Papers – existing and further papers. Translation of Pascas Papers – possibly 80 significant languages. Graphics redevelopment. Nation oversight and support – translators may transition into this role as countries come into operation. Building and Development – planning, design development, costing, construction oversight, cost control. Information Technology – local and global – internet – websites – internal systems. Writing and communications – publication of all materials in all formats and multiple languages. Movie production and Music – short video clips through to full length feature movies. Museum Delivery – major and minor formats – possibly more than 24 segments – and nation specific. Education - curriculum development - modifications to incorporate Living Feelings First. Education facilities – universities, TAFE, schools and pre-schooling. Social Housing – domestic violence, homelessness, addressing sub-standard housing, etc. Pascas Village - local and overseas. Health – medical clinics through to hospitals.

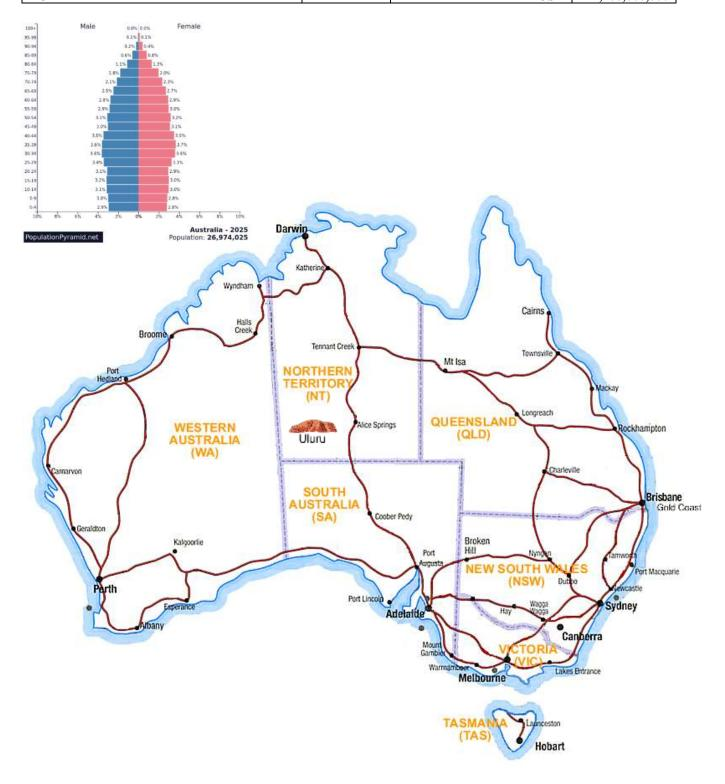
This local 'help office' team(s) may need to engage more than 200 people to commence with!

#### Significant elements for PASCAS – PIMPAMA VILLAGE includes:

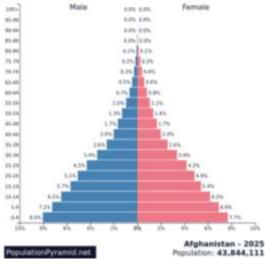
1.	PASCAS UNIVERSITY	5,000 student campus (planned to 25,000)
2.	PASCAS SANCTUARY HOSPITAL	$300 \sim 400$ beds, 12 operating theatres
3.	MOVIE CITY	6 studios, 4 production houses, 3D facility
4.	PASCAS MUSEUM – JOURNEY for HUN	· · ·
5.	SANCTUARY PARADISE VILLAGE	accommodation and permaculture
6.	PASCAS VILLAGE HUB	shopping and administration offices
7.	PASCAS LIBRARY and COMMUNITY FA	ACILITIES university to public facility
8.	PASCAS THEATRE – AUDITORIUM	(900 seating capacity)
9.	CHALDI TAFE COLLEGE	technical and further education
10.	CHALDI COLLEGE	primary, middle and high school
11.	CHALDI CHILD CARE CENTRE	pre-school
12.	PASCAS PARADISE GARDENS	various nationalities represented
13.	SPORTING FIELDS	for university, school, residents and community
14.	PASCAS VILLAGE AQUATICS	Olympics and world championships
15.	PASCAS CENTRE for ADVANCED TECH	HNOLOGIES 20 hectare industrial research
16.	SUPER MEDICAL CLINIC	diagnostics and annexed to hospital
17.	PASCAS TELEVISION and INTERNET	global communications
18.	PASCAS RESIDENCES for medi-hote	l, movie production, students and sanctuary
19.	CAR PARKS undercover provisioning all e	lements – pedestrians and bicycles considered

20. SITE WORKS to set the stage and foundations for all of the above.

Nation:	Population		
Australia (BP & FF)	26,975,000 (2025)		
(BP & FF – business plan and financia	al feasibility)		
AUSTRALIA – Initial Program	USD pa	Yr 1, Yr 2, Yr 3, Yr 4, Yr 5	USD 5 Years
World Headquarters & Administration	50,000,000	100% 110% 120% 130% 140%	300,000,000
Gold Coast (Pimpama Village) World Facili	ties 250,000,000		10,000,000,000
Paradise Village Australia (3 with 1,000 peo	ople) 500,000,000		1,500,000,000
Education projects throughout Australia	1,000,000,000		5,000,000,000
Health Clinics / hospitals throughout Austra	lia 1,000,000,000		5,000,000,000
Domestic Violence social housing Australia	1,000,000,000		5,000,000,000
Recurrent Costs	80,000,000	100% 120% 140% 160% 180%	600,000,000
TOTAL		USD	27,400,000,000



Nation:	Population		
Afghanistan (BP & FF)	44,000,000	(2025)	
(BP & FF – business plan and financial feasil	oility)		
AFGHANISTAN – Initial Program	USD pa	Yr 1, Yr 2, Yr 3, Yr 4, Yr 5	USD 5 Years
Afghanistan Headquarters & Administration	5,000,000	100% 110% 120% 130% 140%	30,000,000
Afghanistan Cooperatives & Orphanages	40,000,000		500,000,000
Paradise Village Afghanistan (1 with 1,000 people)	100,000,000		500,000,000
Education projects throughout Afghanistan	60,000,000		310,000,000
Health Clinics / hospitals throughout Afghanistan	90,000,000		460,000,000
Domestic Violence social housing Afghanistan	20,000,000		100,000,000
Recurrent Costs	80,000,000	100% 120% 140% 160% 180%	300,000,000
TOTAL		USD	2,200,000,000

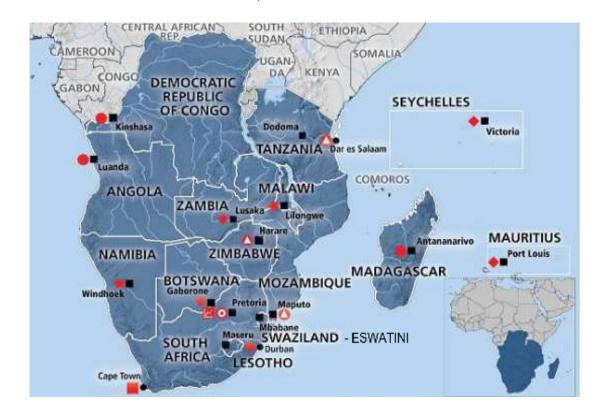


	Population
Afghanistan	44,000,000
Pakistan	242,000,000
Iran	62,000,000
Turkmenistan	7,700,000
Uzbekistan	35,000,000
Tajikistan	10,800,000

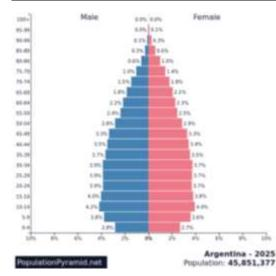
PopulationPyramid.net



Nation:		Population						
Angola (BP & FF)		39,000,000	(2025	5)				
(BP & FF – business plan and finar	ncial feas	sibility)						
ANGOLA – Initial Program		USD pa	Yr 1,	, Yr 2,	Yr 3,	Yr 4,	Yr 5	USD 5 Years
Angola Headquarters & Administration		5,000,000	100%	110%	120%	130%	140%	30,000,000
Angola Cooperatives, Sand Dams & Orp	hanages	100,000,000						500,000,000
Paradise Village Angola (1 with 1,000 pe		500,000,000						500,000,000
Education projects throughout Angola	• /	300,000,000						1,500,000,000
Health Clinics / hospitals throughout Ang	gola	200,000,000						1,000,000,000
Domestic Violence social housing Angol	a	200,000,000						1,000,000,000
Recurrent Costs		80,000,000	100%	120%	140%	160%	180%	600,000,000
TOTAL							USD	5,130,000,000
	Popula	ation						
Angola (BP & FF)	39,000							
Democratic Republic of Congo	96,73	,	ons ma	av be	encou	ırage	d to co	ollaborate
Namibia	,	·		•		0	ctical.	
Tumblu	2,002	2,000 III gi	oupse	/i unc		is pre	ietieui.	
South Africa	61,28	1 000						
	,	·	.00		Mai	le:	105 105	Female
Lesotho	,	7,000	25				105 105	
Eswatini (Swaziland)	1,19	1,000	15				205 425	
			80 75				625 6.95	
Madagascar	29,568	8,000	10				2.45. 2.45	
Mauritius	1,277	7,000	80				Les La Li	-
Mozambique	33,565	5,000	95			10		1.2%
	00,00	,	45			1.0		Les
Botswana	2 17	7,000	40			115		15
	,	,	30	24		3.05		176
Zimbabwe	15,434	·	25		42			2.0%
Zambia	19,744	4,000	15		5.05			5.4%
			30	18 18				1.05
Malawi	20,432	2,000						R.75
Tanzania	64,222	2,000						Annala - 2025
Seychelles	,	9,953	Pe	pulation	Pyramid.r	het .		Angola - 2025 Population: 39,040,038
Sejenenes	1.	,,,,,,,,,,,,,,,,,,,,,,,,,,,,,,,,,,,,,,,						



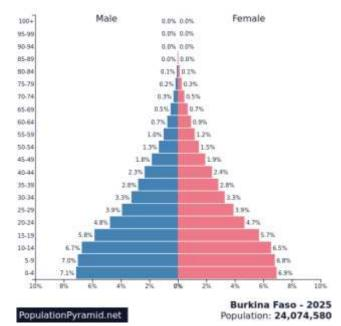
Nation:	Population		
Argentina (BP & FF)	45,800,000	(2025)	
(BP & FF – business plan and financial feas	sibility)		
ARGENTINA – Initial Program	USD pa	Yr 1, Yr 2, Yr 3, Yr 4, Yr 5	USD 5 Years
Argentina Headquarters & Administration	6,000,000	100% 110% 120% 130% 140%	30,000,000
Argentina Cooperative, & Orphanages	112,000,000		560,000,000
Paradise Village Argentina (1 with 1,000 people)	2,100,000,000		10,500,000,000
Education projects throughout Argentina	62,000,000		310,000,000
Health Clinics / hospitals throughout Argentina	150,000,000		750,000,000
Domestic Violence social housing Argentina	200,000,000		1,000,000,000
Recurrent Costs	600,000,000	100% 120% 140% 160% 180%	3,000,000,000
TOTAL		USD	16,150,000,000



	Population
Argentina	45,800,000
Brazil	219,000,000
Uruguay	3,400,000
Paraguay	7,000,000
Bolivia	12,600,000
Falkland Islands	3,500

 Image: state state

Nation:	Population		
Burkina Faso (BP & FF)	24,000,000	(2025)	
(BP & FF – business plan and financial feasil	oility)		
BURKINA FASO – Initial Program	USD pa	Yr 1, Yr 2, Yr 3, Yr 4, Yr 5	USD 5 Years
Burkina Faso Headquarters & Administration	6,000,000	100% 110% 120% 130% 140%	30,000,000
Burkina Faso Cooperatives & Orphanages	260,000,000		130,000,000
Paradise Village Burkina Faso (1 x 1,000 people)	156,000,000		780,000,000
Education projects throughout Burkina Faso	116,000,000		580,000,000
Health Clinics / hospitals throughout Burkina Faso	180,000,000		900,000,000
Domestic Violence social housing Burkina Faso	106,000,000		530,000,000
Recurrent Costs	40,000,000	100% 120% 140% 160% 180%	200,000,000
TOTAL		USD	3,150,000,000



West Africa	Population
Burkina Faso	24,000,000
Niger	28,000,000
Mali	25,000,000
Mauritania	5,300,000
Senegal	19,000,000
Gambia	2,800,000
Guinea Bissau	2,250,000
Guinea	15,100,000
Sierra Leone	8,800,000
Liberia	5,700,000
Cote D'Ivoire	32,700,000
Ghana	35,100,000
Togo	9,700,000
Benin	14,800,000
Nigeria	238,000,000



Nation:

Nation:							
Caribbean (SIDS) (BP & FF)	Popula	,	DS – sma		-	ping s	tates)
Dominica Commonwealth	72,7	737 (lead	d nation t	for Pasca	as)		
CARIBBEAN SIDS – Initial Prog	gram	USD pa	Yr 1, Y	′r 2, Yr 3	, Yr 4, Y	′r 5	USD 5 Years
Caribbean SIDS Headquarters & Administ	tration	6,000,000	100% 1	10% 120%	130% 1	40%	30,000,000
Humanity Journey, Street Kids, Cooperativ	ves etc	250,000,000					520,000,000
Paradise Village Caribbean (3 with 1,000		300,000,000					1,500,000,000
Education projects throughout eastern Car		1,000,000,000					1,450,000,000
Health Clinics / hospitals throughout Caril		500,000,000					640,000,000
Domestic Violence social housing Caribbe	ean	200,000,000		200/ 1400/	1600/ 1	000/	9,000,000,000
Recurrent Costs		120,000,000	100% 12	20% 140%		80%	3,100,000,000
<b>TOTAL</b> Caribbean (SIDS) (BP & FF)	Popula	tion (SIT	DS – sma	11 island		USD	16,240,000,000
	-		JS - sina	II ISIaliu	develo	ping s	(ales)
OECS (Organisation East Caribbean							
Anguilla	15,0						
Antigua and Barbuda	93,7						
British Virgin Islands	30,2	231					
Dominica Commonwealth	72,7	737 (lead	d nation t	for Pasca	as)		
Grenada	125,4	138					
Martinique	367,5	507					
Montserrat	4,9	992					
Saint Kitts and Nevis	47,6	57					
Saint Lucia	179,8	357					
Saint Vincent and the Grenadines	103,9						
CARICOM (The Caribbean Commu	,		(arket)				
Aruba	106,						
Bahamas	411,						
Barbados	,	(25	Unit	ted k with	34		so the
Belize (mainland groups)	201		If of Stat xico ***	West 2	- C. Can		North
Bermuda	61	,672	-		0 1. 0	Turke &	Atlantic Ocean
			() ()	Carapity	man .	Catom	
Cayman Islands	05	,722	to Central	9.0	Hall	Re	Puerte Virgin
Guyana (mainland groups)	2 925	000	1	slands Jamaic	a kapta A	D . 10	Ser San Ser Angailta
Jamaica	2,825	and the second s	Belize Routes		Caribi	bean S	Coo Nere -tectory
Netherlands Antilles		,223	Tegetoples		Garibi	Jean c	E Patt Look
Puerto Rico	3,255	,516	Nicarap	UB Providencia San Arutten		01	Chassel J Manan
			1	-	Deteration Canagerie	(Some	Tobage
Saint Barthelemy		,877	Costa Rica	Panama	Colombia	21	Vanezaola
Saint Maarten	38	,666 Paci	fic Ocean	1.52.1	. Dr. Colombul		Causena
Suriname (mainland groups)							
Trinidad and Tobago	1,532,	599					
Turks and Caicos Island	38,	717					
United States Virgin Islands	,	,425					
CUBA		,418 (stand a	alone age	enda)			
DOMINICAN REPUBLIC		,678 (stand a	0	,			
HAITI			0	,			
HAITI 11,653,399 (stand alone agenda)							

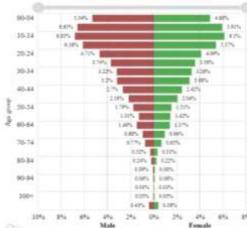
Nation:		Popul	ation				
Columbia (BP & FF)		53,40		(2025)			
(BP & FF – business plan and financial feasibility)							
COLOMBIA – Initial Program		USI	) pa	Yr 1. Yr	2. Yr 3.	Yr 4, Yr 5	USD 5 Years
Colombia Headquarters & Administration	1		000,000			130% 140%	30,000,000
Humanity Journey, Street Kids, Cooperat		250,0	000,000				520,000,000
Paradise Village Colombia (1 with 1,000			000,000				1,500,000,000
Education projects throughout Colombia			000,000				1,450,000,000
Health Clinics / hospitals throughout Cole			000,000				640,000,000
Domestic Violence social housing Colom	bia		000,000	1000/ 100	0/ 1400/	1 (00/ 1000/	9,000,000,000
Recurrent Costs		120,0	000,000	100% 120	% 140%	160% 180%	3,000,000,000
TOTAL	Popula	ation				USI	0 16,140,000,000
Colombia (PD & FE)	53,400						
Colombia (BP & FF)	,	,	Matic			manad to a	allahawata
Panama	,	3,000		-		-	collaborate
Venezuela	28,223	3,000	in gro	oups of th	ree or a	as practica	l.
	10 70	0.000					
Guatemala	18,789	,		100-	Male	105.105	Female
Belize		6,660		85.80		205 225	
El Salvador		2,000		85-89		£25 8.76	
Honduras	10,320	0,000		80-84 25-29		145	
Nicaragua	6,832	2,000		25.74 65.62		1.75	
Costa Rica	5,217	7,000		85.64	. 8.		14%
				55.0F	2.0		195
Ecuador	18,350	0,000		45-88	125		125
Peru	34,182	2,000		35-38	200		19%
Bolivia	12,100	0.000		25.29	4.75		4.75
	,	,		29.24	425		425
Guyana	790	5,550		10.14	2.1%		135
Suriname		2,985		5.5	3.45		125
French Guiana		9,100		10%	e e	N # N	45 45 95 (3b)
Trenen Gulunu	51	,100		PopulationPyr	amid.net		Colombia - 2025 Population: \$3,425,635
Brazil	216,54	4,000					
	,	,	R	_			
Chile	19,548	8.000	21	5		Caribb	ean
Paraguay	,	3,000	2	Mexico			
	.,=	,			📿 Beliz	P	
Uruguay	3 504	5,000	G	iatemala 📥			
Argentina	46,288	,		El Salvador	77		🔆 Guyana
Falkland Islands		3,747		Nicarag	11	ST Venezi	Suriname French Guiana
Parkiand Islands	-	5,747		Costa Pa	nama	Celemina	
					Caucadors /		ton
					Ecuador	Peru	
							Brazil
						Bol	Ma
						Chile 🖊	49
						Arge	ntina A Paraguay
				Pacific Ocea	n		Uruguay
						h c	
						A C	Atlantic Ocean
							- Falkland Islands
						W.	

# Nation:PopulationIndia (Uttar Pradesh) (BP & FF)1,415,792,000Uttar Pradesh235,600,000

India has 28 states and 8 union territories in the country. Uttar Pradesh is the most populated state.

INDIA UP – Initial Program	USD pa	Yr 1, Yr 2, Yr 3, Yr 4, Yr 5	USD 5 Years
Uttar Pradesh Headquarters & Administration	6,000,000	100% 110% 120% 130% 140%	30,000,000
Humanity Journey, Street Kids, Cooperatives etc	500,000,000		2,500,000,000
Paradise Village UP (3 with 1,000 people)	300,000,000		1,500,000,000
Education projects throughout Uttar Pradesh	1,000,000,000		5,000,000,000
Health Clinics / hospitals throughout UP	1,000,000,000		5,000,000,000
Domestic Violence social housing Uttar Pradesh	1,000,000,000		5,000,000,000
Recurrent Costs	120,000,000	100% 120% 140% 160% 180%	600,000,000
TOTAL		USD	19,630,000,000

Uttar Pradesh population pyramid (2011)



## India will need at least another 1,500 universities by 2030.

The UK India Business Council in its report titled 'Beyond the Top 200 – Effective International Collaboration for Indian Higher Education' has stated that by 2030, India will have the largest number of people of collegegoing age – a staggering 140 million. Of the 959 higher education institutions across India today, 736 universities currently educate 28.6 million. (40,000 per university campus.)



## Nation:PopulationIndonesia (BP & FF)281,145,000

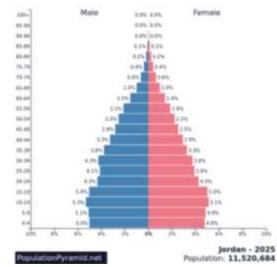
(BP & FF – business plan and financial feasibility)

INDONESIA – Initial Program	USD pa	Yr 1, Yr 2, Yr 3, Yr 4, Yr 5	USD 5 Years
Indonesia Headquarters & Administration	6,000,000	100% 110% 120% 130% 140%	30,000,000
Humanity Journey, Street Kids, Cooperatives etc	500,000,000		520,000,000
Paradise Village Indonesia (3 with 1,000 people)	300,000,000		1,500,000,000
Education projects throughout Indonesia	1,000,000,000		1,450,000,000
Health Clinics / hospitals throughout Indonesia	1,000,000,000		640,000,000
Domestic Violence social housing Indonesia	1,000,000,000		9,000,000,000
Recurrent Costs	120,000,000	100% 120% 140% 160% 180%	3,100,000,000
TOTAL		USD	16,240,000,000



5 THAILAND 105 Banda Aceh Lhokseumawe MALAYSIA		Zamboanga Bandar Seri Begawan	PHILIPPINES	Indonesia International Boundary Province Boundary
Medan * Kuala Lun Dumai	Islands npur SINGAPORE	Celeber	s Sea	Road River ★ National Capital 0 500 KM • City or Town 0 500 Miles Island name @ 2018 Geology.com
Padang Padang Jamt	Kendawangan	Samarinda kpapan Banjarmasin	Molucca Sorong Sea Taliabu Obi Butu Maluku	Manokwari Vest Papua Jayapura Papua Wewak
Bandar Lampung Indian Ocean		Lombok Komodo	Dilli	Trangan mdena Arafura Sea
05 100 105	310		Kupang Timor Sea	

Nation:	Population		
Jordan (BP & FF)	11,500,000	(2025)	
(BP & FF – business plan and financial feas	sibility)		
JORDAN – Initial Program	USD pa	Yr 1, Yr 2, Yr 3, Yr 4, Yr 5	USD 5 Years
Jordan Headquarters & Administration	6,000,000	100% 110% 120% 130% 140%	30,000,000
Jordan Cooperatives & Orphanages	21,000,000		105,000,000
Paradise Village Jordan (1 with 1,000 people)	100,000,000		500,000,000
Education projects throughout Jordan	92,000,000		460,000,000
Health Clinics / hospitals throughout Jordan	107,000,000		535,000,000
Domestic Violence social housing Jordan	110,000,000		550,000,000
Recurrent Costs	44,000,000	100% 120% 140% 160% 180%	220,000,000
TOTAL		USD	2,400,000,000



<b>Jordan</b> West Bank	Population 11,500,000
Gaza	2,100,000
Israel	9,500,000
Syria	25,600,000
Iraq	47,500,000
Saudi Arabia	34,500,000



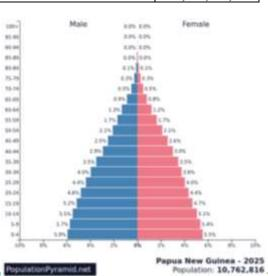
Papua New Guinea (BP & FF)	11,000,000	(2025)	
(BP & FF – business plan and financial feas	sibility)		
PAPUA NEW GUINEA – Program	USD pa	Yr 1, Yr 2, Yr 3, Yr 4, Yr 5	USD 5 Years
PNG Headquarters & Administration	6,000,000	100% 110% 120% 130% 140%	30,000,000
Humanity Journey, Street Kids, Cooperatives etc	104,000,000		520,000,000
Paradise Village PNG (1 with 1,000 people)	171,600,000		858,000,000
Education projects throughout PNG	183,820,000		919,100,000
Health Clinics / hospitals throughout PNG	132,600,000		663,000,000
Domestic Violence social housing PNG	97,500,000		487,500,000
Recurrent Costs	235,280,000	100% 120% 140% 160% 180%	1,176,400,000
TOTAL		USD	4,654,000,000

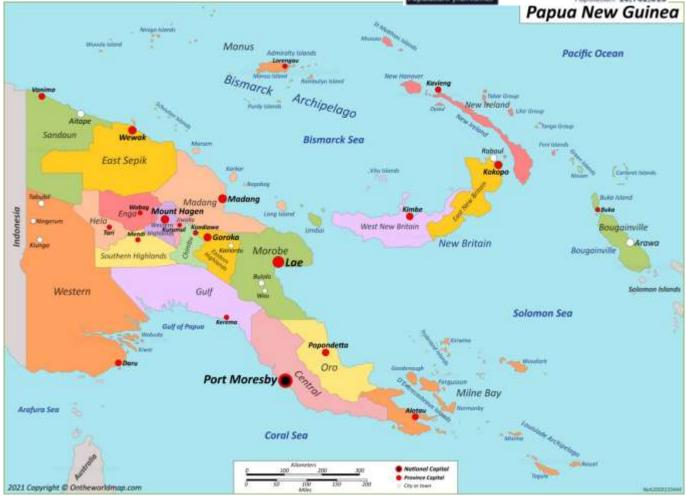
Population

#### Population

Papua New Guinea (BP & FF)12,000,000(BP & FF – business plan and financial feasibility)Population speculation ranges from 7m to 17million!

Nation:





Nation:	Population		
Philippines (BP & FF)	116,800,000	(2025)	
(BP & FF – business plan and financial feas	sibility)		
<b>PHILIPPINES – Initial Program</b>	USD pa	Yr 1, Yr 2, Yr 3, Yr 4, Yr 5	USD 5 Years
Philippines Headquarters & Administration	6,000,000	100% 110% 120% 130% 140%	30,000,000
Humanity Journey, Street Kids, Cooperatives etc	500,000,000		2,500,000,000
Paradise Village Philippines (3 for 1,000 people)	300,000,000		1,500,000,000
Education projects throughout Philippines	1,000,000,000		5,000,000,000
Health Clinics / hospitals throughout Philippines	1,000,000,000		5,000,000,000
Domestic Violence social housing Philippines	1,000,000,000		5,000,000,000
Recurrent Costs	120,000,000	100% 120% 140% 160% 180%	600,000,000
TOTAL		USD	19,630,000,000

120°F

BASHI CHANNEL

Itbayat I. J. Batanes Batan I J Islands PHILIPPINES

Physical Map

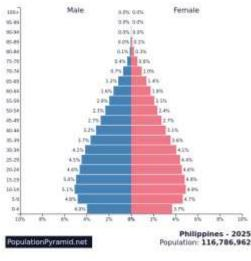
Donulation

#### **Philippines** (BP & FF)

Notion

### Population

### 116,800,000



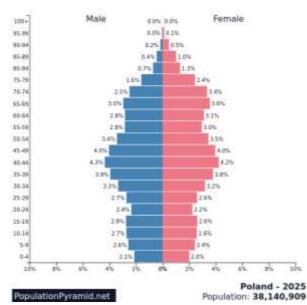


Homelessness – consider:

In each district, the city to maintain a strict housing mix to limit social segregation: 25% social housing, 30% subsidised purchase, and 45% private sector. Insist on no visible external differences between private and public housing stock, and set no maximum income ceiling on its social housing tenants.

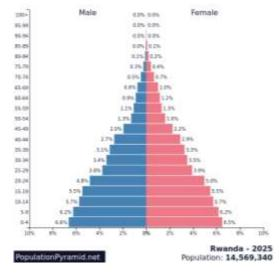
Invest heavily in homelessness prevention, setting up special teams to advise and help tenants in danger of losing their homes to reduce evictions.

Nation:	Population		
Poland (BP & FF)	38,100,000	(2025)	
(BP & FF – business plan and financial feas	sibility)		
POLAND – Initial Program	USD pa	Yr 1, Yr 2, Yr 3, Yr 4, Yr 5	USD 5 Years
Poland Headquarters & Administration	6,000,000	100% 110% 120% 130% 140%	30,000,000
Poland Cooperatives & Orphanages	21,000,000		105,000,000
Paradise Village Poland (1 with 1,000 people)	110,000,000		550,000,000
Education projects throughout Poland	90,000,000		450,000,000
Health Clinics / hospitals throughout Poland	106,000,000		530,000,000
Domestic Violence social housing Poland	107,000,000		535,000,000
Recurrent Costs	40,000,000	100% 120% 140% 160% 180%	200,000,000
TOTAL		USD	2,400,000,000





Nation:	Population		
Rwanda (BP & FF)	14,600,000	(2025)	
(BP & FF – business plan and financial feas	sibility)		
RWANDA – Initial Program	USD pa	Yr 1, Yr 2, Yr 3, Yr 4, Yr 5	USD 5 Years
Rwanda Headquarters & Administration	6,000,000	100% 110% 120% 130% 140%	30,000,000
Rwanda Cooperatives & Orphanages	26,000,000		130,000,000
Paradise Village Rwanda (1 with 1,000 people)	100,000,000		500,000,000
Education projects throughout Rwanda	134,000,000		670,000,000
Health Clinics / hospitals throughout Rwanda	114,000,000		570,000,000
Domestic Violence social housing Rwanda	304,000,000		1,520,000,000
Recurrent Costs	116,000,000	100% 120% 140% 160% 180%	580,000,000
TOTAL		USD	4,000,000,000



	Population
Rwanda	14,600,000
Congo DR	113,000,000
Uganda	51,400,000
Tanzania	70,500,000
Burundi	14,400,000

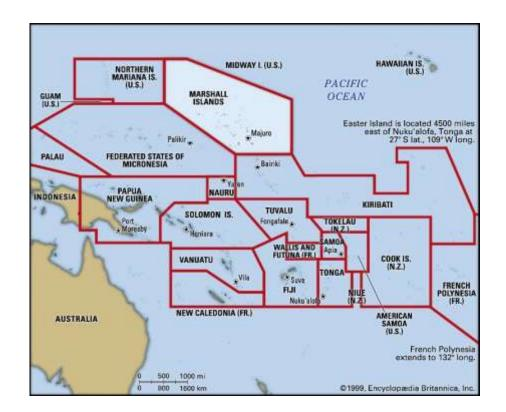


Nation:	ation: Population	
Solomon Islands (BP & FF)	840,000	(2025)
(BP & FF – business plan and financial feasibility)		

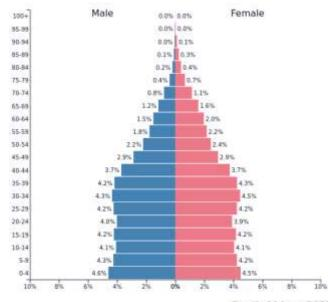
$(DP \propto FF - business plan and mancial leasibility)$			
SOLOMON ISLANDS – Program	USD pa	Yr 1, Yr 2, Yr 3, Yr 4, Yr 5	USD 5 Years
SI Headquarters & Administration	6,000,000	100% 110% 120% 130% 140%	30,000,000
Humanity Journey, Street Kids, Cooperatives etc	250,000,000		400,000,000
Paradise Village SI (1 with 1,000 people)	100,000,000		400,000,000
Education projects throughout Solomon Islands	300,000,000		440,000,000
Health Clinics / hospitals throughout SI	300,000,000		470,000,000
Domestic Violence social housing SI	200,000,000		110,000,000
Recurrent Costs	120,000,000	100% 120% 140% 160% 180%	100,000,000
TOTAL		USD	1,950,000,000

Population

	1		
Solomon Islands (BP & FF)	840,000		
Cook Islands	17,600		
Federated States of Micronesia	115,003		eos Female
Fiji	936,375		0.0%
French Polynesia (Tahiti)	308,872		0.1% 0.2%
Guam	172,760		6.2%
Kiribati	124,285	76.74 8.5%	0.5%
Marshall Islands	41,996	65-68 0.7% 65-64 1.1%	11%
Micronesia	115,224	55-58 1.5%	145
Nauru	12,780	649 244	2.2%
New Caledonia	292,991	40.44 2.85	2.7%
Northern Mariana	58,464	30.54 3.3%	3.7%
Palau	18,058	25-25 4.15	4.0%
Samoa	202,000	15-19 8.3%	4.9%
Tonga	107,773	20.34 £.0%	3.75
Tuvalu	11,396	64 435	6.1%
Vanuatu	334,506	zdn. an an an zh	the sh and the she she
Wallis and Futuna	11,502	PopulationPyramid.net	Solomon Islands - 2025 Population: 838,645



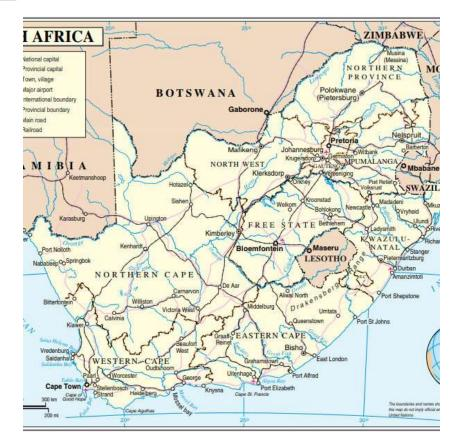
Nation:	Population		
South Africa (BP & FF)	54,700,000	(2025)	
(BP & FF – business plan and financial feasibility)			
SOUTH AFRICA – Initial Program	USD pa	Yr 1, Yr 2, Yr 3, Yr 4, Yr 5	USD 5 Years
South Africa Headquarters & Administration	6,000,000	100% 110% 120% 130% 140%	30,000,000
South Africa Cooperatives & Orphanages	21,000,000		105,000,000
Paradise Village South Africa (1 with 1,000 people)	22,000,000		110,000,000
Education projects throughout South Africa	134,000,000		670,000,000
Health Clinics / hospitals throughout South Africa	118,000,000		590,000,000
Domestic Violence social housing South Africa	88,000,000		550,000,000
Recurrent Costs	139,000,000	100% 120% 140% 160% 180%	645,000,000
TOTAL		USD	2,700,000,000

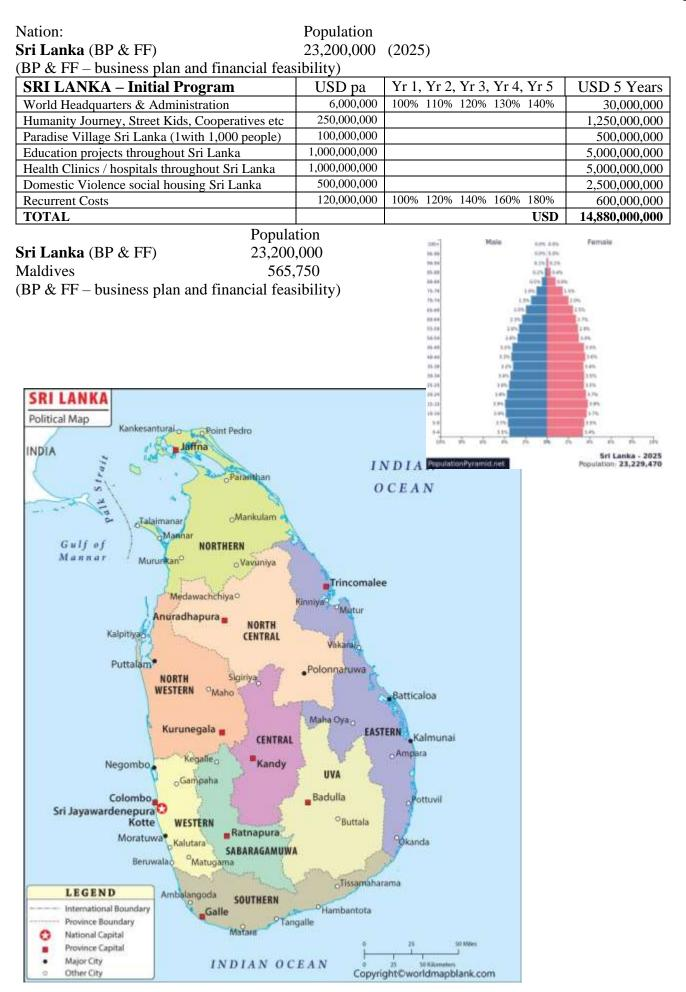


	Population
South Africa	64,700,000
Lesotho	2,360,000
Eswatini	1,260,000
Namibia	3,100,000
Botswana	2,600,000
Zimbabwe	17,000,000
Mozambique	35,600,000

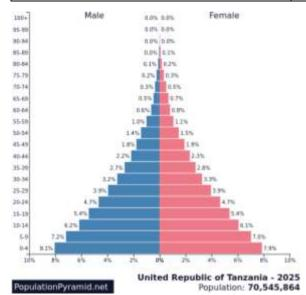
PopulationPyramid.net

South Africa - 2025 Population: 64,747,319





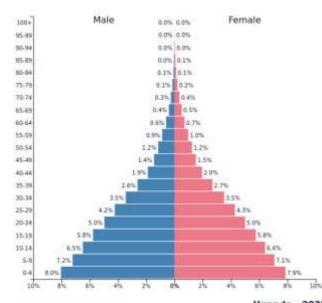
Nation:	Population		
Tanzania (BP & FF)	70,500,000	(2025)	
(BP & FF – business plan and financial feasibility)			
TANZANIA – Initial Program	USD pa	Yr 1, Yr 2, Yr 3, Yr 4, Yr 5	USD 5 Years
Tanzania Headquarters & Administration	6,000,000	100% 110% 120% 130% 140%	30,000,000
Tanzania Cooperatives & Orphanages	100,000,000		405,000,000
Paradise Village Tanzania (1 with 1,000 people)	500,000,000		110,000,000
Education projects throughout Tanzania	300,000,000		300,000,000
Health Clinics / hospitals throughout Tanzania	200,000,000		530,000,000
Domestic Violence social housing Tanzania	200,000,000		100,000,000
Recurrent Costs	80,000,000	100% 120% 140% 160% 180%	525,000,000
TOTAL		USD	2,000,000,000



<b>Tanzania</b> Rwanda Congo DR Uganda Burundi Mozambique Zambia	Population 70,500,000 14,600,000 113,000,000 51,400,000 14,400,000 35,600,000 22,000,000
Zambia	22,000,000



Nation:	Population		
Uganda (BP & FF)	51,400,000	(2025)	
(BP & FF – business plan and financial feas	sibility)		
UGANDA – Initial Program	USD pa	Yr 1, Yr 2, Yr 3, Yr 4, Yr 5	USD 5 Years
Uganda Headquarters & Administration	6,000,000	100% 110% 120% 130% 140%	30,000,000
Uganda Cooperatives & Orphanages	21,000,000		105,000,000
Paradise Village Uganda (1 with 1,000 people)	22,000,000		110,000,000
Education projects throughout Uganda	113,000,000		565,000,000
Health Clinics / hospitals throughout Uganda	128,000,000		640,000,000
Domestic Violence social housing Uganda	110,000,000		550,000,000
Recurrent Costs	120,000,000	100% 120% 140% 160% 180%	600,000,000
TOTAL		USD	2,600,000,000



	Population
Uganda	51,400,000
Tanzania	70,500,000
Rwanda	14,600,000
Congo DR	113,000,000
Kenya	57,100,000
South Sudan	12,200,000

PopulationPyramid.net

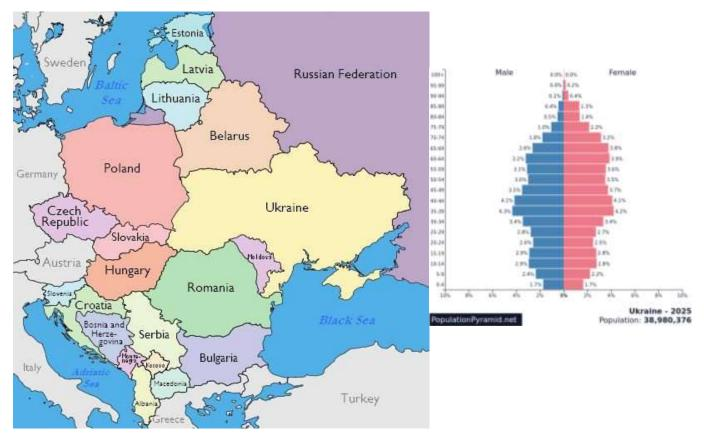




Nation:	Population		
Ukraine (BP & FF)	39,000,000	(2025) (was 45 million 202	22)
(BP & FF – business plan and financial feas	sibility)		
UKRIANE – Initial Program	USD pa	Yr 1, Yr 2, Yr 3, Yr 4, Yr 5	USD 5 Years
Ukraine Headquarters & Administration	6,000,000	100% 110% 120% 130% 140%	30,000,000
Humanity Journey, Street Kids, Cooperatives etc	1,000,000,000		5,000,000,000
Paradise Village Ukraine (1 with 1,000 people)	500,000,000		500,000,000
Education projects throughout Ukraine	1,000,000,000		5,000,000,000
Health Clinics / hospitals throughout Ukraine	1,000,000,000		5,000,000,000
Domestic Violence social housing Ukraine	1,000,000,000		5,000,000,000
Recurrent Costs	80,000,000	100% 120% 140% 160% 180%	600,000,000
TOTAL		USD	21,130,000,000

	Population
Ukraine (BP & FF)	39,000,000
Moldova (including Transnistria)	4,364,000
Transnistria	731,000
Romania	19,500,000



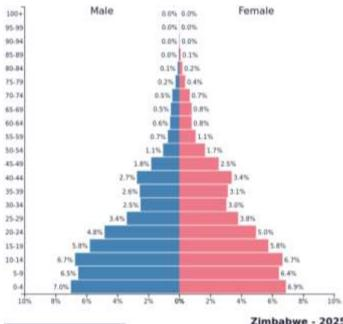


Nation:		Popula	tion								
United States of America (BP & FF)		347,00	0,000	(202	25)						
(BP & FF – business plan and financial fe	eas	sibility)			,						
UNITED STATES – Initial Program		USD	ра	Yr 1,	Yr 2	, Yr 3,	Yr 4,	, Yr 5	USD	5 Ye	ars
USA Headquarters & Administration		24,00	0,000	100%	110%	120%	130%	140%	120	),000,0	000
Humanity Journey, Street Kids, Cooperatives etc	с	500,00	0,000						520	),000,0	000
Paradise Village USA (3 with 1,000 people)		300,00	0,000						1,50	),000,0	000
Education projects in regions of USA		1,500,00	0,000						75	),000,0	000
Health Clinics / hospitals in regions of USA		1,500,00	0,000						65	),000,0	000
Domestic Violence social housing in USA		2,000,00	0,000						9,00	),000,0	000
Recurrent Costs		120,00	0,000	100%	120%	140%	160%	180%	3,10	),000,0	000
TOTAL								USD	15,64	),000,(	000
Education Homelessness focus Pop	ula	ation									
United States America (BP & FF) 347	.00	00,000	\$28-	1	Ma	ile	0.0%		Female		
· · · · · · · · · · · · · · · · · · ·	, 	,	95-93				5.2%	1.1%			
California 39	07	29,342	25-81	E			±35	1.7%			
	·	40,137	85.84				1.0%	1.7%			
e	·	<i>,</i>	75-79	1 C		125	P5.	2.0%	23		
Washington State7	,86	54,400	45-41			2.8%			3.0%		
			40-64			1.1%	_		3.2%		
New York 19	,84	40,000	30-54			3.0%	_		3.0%		
New Jersey 9	,43	38,124	45-89			1.24			2.0%		
5	·	94,478	40-44			3.45			3.4%		
	·	94,422	30.34			2.65			3.2%		
	·	<i>,</i>	25-29			1.01			3.2%		
		52,567	15-19			3.45			3.2%		
		28,361	10-14			3.1%	_		2.9%		
New Hampshire 1	,38	39,000	5.0			2.8%			35		
Vermont	64	41,637	64	PL 8%	-	2.7%	2. 0	2/	4% eV	-	120
Florida 21	.53	38,000	10			100		ited for		-	INTE
	, -	,	Pop	ulationP	yramid.	net	01		tes of Ame		,807

The New England region consists of Connecticut, Massachusetts, and Rhode Island as well as Maine, New Hampshire, and Vermont.



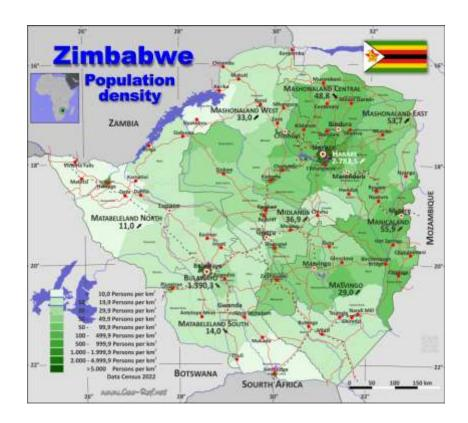
Nation:	Population		
Zimbabwe (BP & FF)	17,000,000	(2025)	
(BP & FF – business plan and financial feas	ibility)		
ZIMBABWE – Initial Program	USD pa	Yr 1, Yr 2, Yr 3, Yr 4, Yr 5	USD 5 Years
Zimbabwe Headquarters & Administration	6,000,000	100% 110% 120% 130% 140%	30,000,000
Zimbabwe Cooperatives & Orphanages	81,000,000		405,000,000
Paradise Village Zimbabwe (1 with 1,000 people)	22,000,000		110,000,000
Education projects throughout Zimbabwe	60,000,000		300,000,000
Health Clinics / hospitals throughout Zimbabwe	96,000,000		480,000,000
Domestic Violence social housing Zimbabwe	60,000,000		300,000,000
Recurrent Costs	75,000,000	100% 120% 140% 160% 180%	375,000,000
TOTAL		USD	2,000,000,000



	Population
Zimbabwe	17,000,000
South Africa	64,700,000
Zambia	22,000,000
Botswana	2,600,000
Mozambique	35,600,000

PopulationPyramid.net

Zimbabwe - 2025 Population: 16,950,795



## LIGHT of TRUTH

https://www.cntraveler.com/galleries/2015-11-11/the-worlds-most-spectacular-stained-glass











### TRUTH is freedom and love freedom is truth and love love is freedom and truth



#### PASCAS FOUNDATION (Aust) Limited Mobilisation Agenda:

The worldwide program is to open operations with these primary Business Plan and Financial Feasibility agendas:

INITIAL PROGRAMS	USD	Yr 1, Yr 2, Yr 3, Yr 4, Yr 5	USD 5 Years
Headquarters & Administration		100% 110% 120% 130% 140%	720,000,000
Worldwide Facilities Centre			27,400,000,000
Journey for Humanity, Street Kids, Cooperatives+			17,300,000,000
Paradise Village (each for 1,000 people)	500,000,000		25,528,000,000
Education projects			32,574,100,000
Health Clinics / hospitals			30,688,000,000
Domestic Violence social housing			60,832,500,000
Recurrent Costs		100% 120% 140% 160% 180%	23,221,400,000
Programs under development			31,736,000,000
TOTAL		USD	250,000,000,000

INITIAL PROGRAMS for	USD 5 yrs		USD 5 yrs
Australia incorporating worldwide facilities	27,400,000,000	Afghanistan	2,200,000,000
Angola	5,130,000,000	Argentina	16,150,000,000
Burkina Faso	3,150,000,000	Caribbean SIDS	11,880,000,000
Colombia	10,880,000,000	India UP	19,630,000,000
Indonesia	19,630,000,000	Jordan	2,400,000,000
Pakistan	In progress	Papua New Guinea	11,380,000,000
Philippines	19,630,000,000	Poland	2,400,000,000
Rwanda	4,000,000,000	Solomon Islands	6,380,000,000
South Africa	2,700,000,000	Sri Lanka	14,880,000,000
Tanzania	2,000,000,000	Uganda	2,600,000,000
Ukraine	21,130,000,000	United States America	27,720,000,000
Zimbabwe	2,000,000,000	Others in progress, say	14,730,000,000
TOTAL		USD	250,000,000,000

INITIAL PROGRAMS for	Start Now		Start Now
Australia incorporating worldwide facilities	READY	Afghanistan	READY
Angola	Preparing	Argentina	READY
Burkina Faso	Preparing	Caribbean SIDS	READY
Colombia	Preparing	India UP	READY
Indonesia	Preparing	Jordan	READY
Pakistan	Preparing	Papua New Guinea	READY
Philippines	Preparing	Poland	Preparing
Rwanda	READY	Solomon Islands	Preparing
South Africa	Preparing	Sri Lanka	Preparing
Tanzania	Preparing	Uganda	Preparing
Ukraine	READY	United States America	READY
Zimbabwe	Preparing		

This is a global agenda without boundary restrictions in the order of US\$1 trillion addressing foundational errors of truth that retard the evolutionary growth and development of all societies, without exception, that now can be addressed to mitigate all that ails each and every society around the world in such a manner that peace, prosperity, ingenuity, spontaneity and truthful free expression of one's true personality can now unfold. It is a Great U-Turn in how we live and that is living feelings first with our mind to follow which is in contrast to how we all have been guided to live for past aeons.

Kindly visit <u>www.pascashealth.com</u>, then go to Library Download pages, scroll a long way down to Corporate Alliances and click on to open:

- Pascas Foundation (Aust) Ltd Corporate Alliances 2022.pdf
- Pascas Foundation (Aust) Ltd Mobilisation Agenda.pdf

Also in the Pascas Care Letters section:

Pascas Care Letters Solutions thru Revelations.pdf

#### This is a US\$1 trillion global humanitarian program without borders or boundaries!

There are 193 independent countries recognised by the United Nations, as well as two observer states (Palestine and Vatican City). When other nations and territories are included, there are 330 individual entities in the world.

For example, while the UN recognises the United Kingdom as one country, its individual nations of England, Wales, Scotland, and Northern Ireland appear on the list of 330 nations but not the United Kingdom. While the British Virgin Islands, Bermuda, Moldova's Transnistria, or Australia's Lord Howe Island, and so many others are hardly independent countries, they are sufficiently separate from their country of rule to count as one of the 330 nations.

#### PASCAS HEALTH.COM – LIBRARY DOWNLOAD

Kindly go to <u>www.pascashealth.com</u>, then Library Download page, scroll a long way down to Corporate Alliances, click on to open:

- Pascas Foundation (Afghanistan) Ltd business plan.pdf
- Pascas Foundation (Afghanistan) Ltd financial feasibility.pdf
- Pascas Foundation (Angola) Ltd business plan.pdf
- Pascas Foundation (Angola) Ltd financial feasibility.pdf
- Pascas Foundation (Argentina) Ltd business plan.pdf
- Pascas Foundation (Argentina) Ltd financial feasibility.pdf
- Pascas Foundation (Aust) Ltd Administration Overview.pdf
- Pascas Foundation (Aust) Ltd Conduits Cogs & Wheels.pdf
- Pascas Foundation (Aust) Ltd Corporate Alliances 2022.pdf
- Pascas Foundation (Aust) Ltd Funding Scenarios.pdf
- Pascas Foundation (Aust) Ltd Global Mobilistion summary.pdf
- Pascas Foundation (Aust) Ltd Mobilisation Agenda.pdf
- Pascas Foundation (Burkina Faso) Ltd business plan.pdf
- Pascas Foundation (Burkina Faso) Ltd financial feasibility.pdf
- Pascas Foundation (Caribbean SIDS) Inc business plan.pdf
- Pascas Foundation (Caribbean SIDS) Inc financial feasibility.pdf
- Pascas Foundation (Colombia) Inc business plan.pdf
- Pascas Foundation (Colombia) Inc financial feasibility.pdf
- Pascas Foundation (India) Ltd UP business plan.pdf
- Pascas Foundation (India) Ltd UP financial feasibility.pdf
- Pascas Foundation (Indonesia) Inc business plan.pdf
- Pascas Foundation (Indonesia) Inc financial feasibility.pdf
- Pascas Foundation (Jordan) Ltd business plan.pdf
- Pascas Foundation (Jordan) Ltd financial feasibility.pdf
- Pascas Foundation (Pakistan) Ltd paradise village.pdf
- Pascas Foundation (Philippines) Inc business plan.pdf
- Pascas Foundation (Philippines) Inc financial feasibility.pdf
- Pascas Foundation (PNG) Inc business plan.pdf
- Pascas Foundation (PNG) Inc financial feasibility.pdf
- Pascas Foundation (PNG) Inc paradise village.pdf
- Pascas Foundation (Poland) Ltd business plan.pdf
- Pascas Foundation (Poland) Ltd financial feasibility.pdf
- Pascas Foundation (Rwanda) Ltd business plan.pdf
- Pascas Foundation (Rwanda) Ltd financial feasibility.pdf
- Pascas Foundation (Solomon Islands) Ltd business plan.pdf
- Pascas Foundation (Solomon Islands) Ltd financial feasibility.pdf
- Pascas Foundation (South Africa) Ltd business plan.pdf
- Pascas Foundation (South Africa) Ltd financial feasibility.pdf
- Pascas Foundation (Sri Lanka) Ltd business plan.pdf
- Pascas Foundation (Sri Lanka) Ltd financial feasibility.pdf
- Pascas Foundation (Tanzania) Ltd business plan.pdf

- Pascas Foundation (Tanzania) Ltd financial feasibility.pdf
- Pascas Foundation (Tanzania) Ltd paradise village.pdf
- Pascas Foundation (Uganda) Ltd business plan.pdf
- Pascas Foundation (Uganda) Ltd financial feasibility.pdf
- Pascas Foundation (Ukraine) Ltd business plan.pdf
- Pascas Foundation (Ukraine) Ltd financial feasibility.pdf
- Pascas Foundation (USA) LLC business plan.pdf
- Pascas Foundation (USA) LLC financial feasibility.pdf
- Pascas Foundation (Zimbabwe) Ltd business plan.pdf
- Pascas Foundation (Zimbabwe) Ltd financial feasibility.pdf
- Pascas Foundation (Zimbabwe) Ltd paradise village.pdf
- Pascas University and Differentiation.pdf

The PASCAS PAPERS presently number 800+, consisting of more than 75,000 pages and 21 million words.

The PASCAS PAPERS introduce the pathway to enable readers to independently live Feelings First and consequently open themselves to their soul-based truth that we each have been guided and taught to ignore and suppress. Freedom comes through Truth, and by living true to our feelings we are always living in truth, the way our Heavenly Mother and Father desire for us.

This is the only way that humanity is to raise in consciousness. Utilising kinesiology muscle testing together with Dr David R Hawkins' Map of Consciousness, the level of consciousness can be calibrated of any community at any time. 2,000 years ago, Earth's population was around 300 million, it calibrated at 190, that is less than 200 MoC (Map of Consciousness).

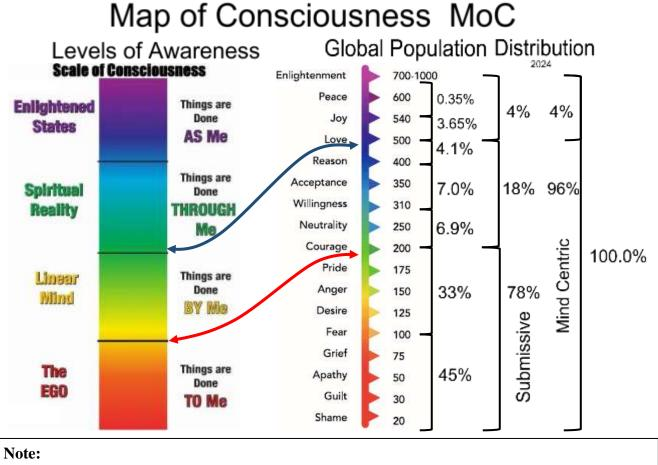
Today, 2025, Earth's humanity presently calibrates overall at around 220 MoC.

Today, 78% of Earth's humanity, some 6 billion people calibrate at a level of consciousness at or below 200 MoC, which prevailed following the life of Jesus of Nazareth. By continuing to live mind-centric we repeat the way of living of our parents, and their parents before them. After 2,000 years we now have 20 times the population that still has not grown in consciousness after all that time!

However, today, 45% of Earth's humanity calibrates at or below 100 MoC, some 3.6 billion people, which prevailed on Earth more than 2,500 years ago.

Only by embracing and living feelings first and then engaging in our personal Feeling Healing as outlined throughout the Pascas Papers will humanity evolve out of the social ills and difficulties that now embrace it.





The Map of Consciousness (MoC) table is based on the common log of 10. It is not a numeric table. A calibration increase of 1 point is in fact a 10 fold increase in energy. A calibration increase of 10 points is in fact a 10,000,000,000 fold increase in energy. Thus the energy differentials are in fact enormous!

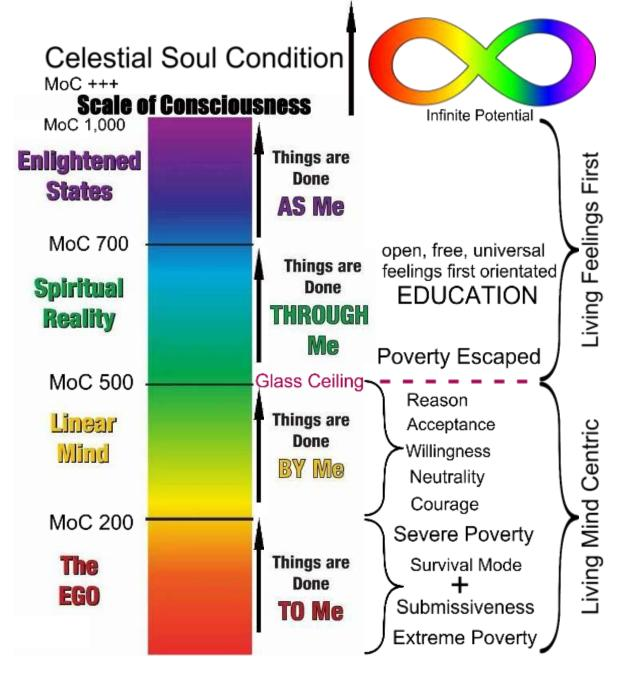
The collective power of those above consciousness level of 200 has the weight to counterbalance the<br/>negativity of those below 200 of the world's population – and also to raise the overall consciousness<br/>calibration of humanity! 'Power vs Force' Dr David R Hawkins P.234One individual at level 700 MoC counterbalances70 million individuals below level 200One individual at level 600 MoC counterbalances10 million individuals below level 200

One individual at level 500 MoC counterbalances750,000 individuals below level 200One individual at level 400 MoC counterbalances400,000 individuals below level 200One individual at level 300 MoC counterbalances90,000 individuals below level 200



Until humanity begins to embrace their feelings, that is, accept and follow their feelings having their minds to follow in implementing what our feelings are prompting us to consider, then the malaise, the status quo of a hellish existence, will continue. We cannot bridge the glass ceiling of MoC 499 while living mind-centric. Universal, open and free, feelings orientated education worldwide is to be made available to bring about the awareness of living feelings first so that those who embrace can put aside the psychic barriers, the norms of generations gone by, and grow in truth and love thus lifting humanity out of the rebellion and default conditions that have prevailed for 200,000 years.

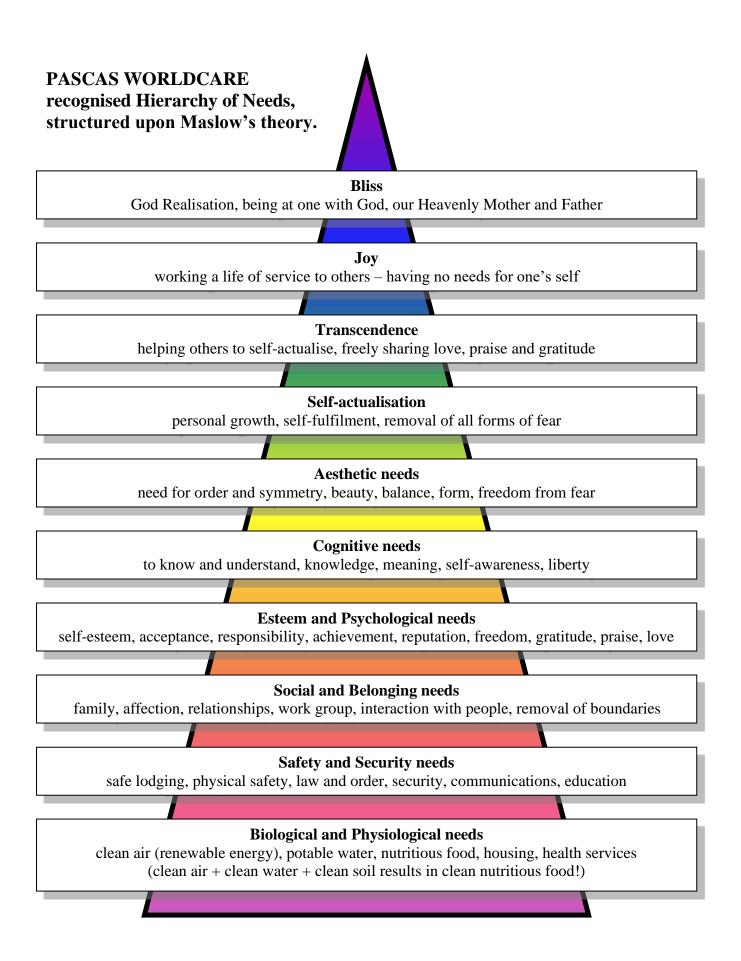




POVERTY as c	lefined	by lack of Co	onscious	ness, bei	ng in UNTRUTH
Nation	Consciou sness (MoC)	Population (2024)	Cali MoC 100	centage brating )   MoC 200 below	Population in Untruth Poverty
Afghanistan	85	43,400,000	48%	92%	39,930,000
Angola	80	37,800,000	66%	95%	35,900,000
Argentina	280	46,000,000	28%	70%	32,200,000
Australia	410	27,000,000	10%	48%	12,960,000
Bosnia Herzegovina	180	3,300,000	38%	75%	24,750,000
Caribbean OECS	280	11,000,000	32%	78%	8,580,000
China	305	1,425,000,000	40%	79%	1,125,750,000
Colombia	320	52,200,000	32%	67%	34,970,000
Dominica Common	290	66,000	27%	66%	43,600
Eritrea	180	5,800,000	48%	85%	4,930,000
Ethiopia	140	115,000,000	50%	88%	101,200,000
European Union	380	451,000,000	14%	67%	30,220,00
Gaza Strip	180	2,100,000	59%	84%	1,760,00
India	305	1,436,000,000	38%	74%	1,062,640,00
India – Gujarat	280	73,000,000	44%	79%	57,670,000
India – Uttar Pradesh	300	239,000,000	41%	75%	179,250,000
Indonesia	220	280,000,000	34%	78%	218,400,00
Israel	190	8,660,000	28%	85%	7,360,000
Jordan	185	11,500,000	27%	80%	9,200,00
Papua New Guinea	220	17,000,000	55%	80%	13,600,00
Philippines	225	119,000,000	49%	80%	95,200,000
Poland	190	38,500,000	55%	81%	31,185,000
Russia	320	144,000,000	38%	81%	116,640,00
Solomon Islands	220	690,000	64%	85%	586,50
South Africa	190	60,000,000	49%	88%	52,800,00
Tanzania	200	68,800,000	53%	85%	58,480,000
Ukraine	330	38,000,000	48%	78%	29,640,00
United Kingdom	420	68,000,000	30%	65%	44,200,00
United States America	405	341,000,000	31%	56%	190,960,000
Vanuatu	305	307,000	39%	78%	240,00
Zimbabwe	100	17,000,000	65%	85%	14,450,00
World overall	220	8,100,000,000	40%	75%	6,075,000,00
				P	OVERTY

Further, larger nations may break up into numerous smaller nations thus further increasing the number of independent nations. Conversely, boundaries and borders may come down.







**IF MIND is a CONTROL ADDICT!** IF MIND is addicted to UNTRUTH! IF MIND cannot discern TRUTH!

**our MIND is within our SPIRIT BODY** and orchestrates our physical BRAIN.


**ASSUMPTIONS are the product of our MIND!** 

# HEALINGends MIND-CONTROL!



our SOUL is our TRUTH! our FEELINGS are our TRUTH! FEELINGS FIRST, mind to follow!

all we need is WITHIN. our MIND suppresses FEELINGS.






### TEACHING





while you



Learn through play Independently explore subject to: Research with fellow students Explore topics you enjoy Engage in what you are passionate about Ask and keep asking Question every aspect Commonsense is not common Assumptions are mostly in error Embrace what you may be feeling We have been relarded and restrained We are to be our true self We are to express all our feelings We are self contained—all is within By doing is how we learn Tutoring others is a great self teacher Our capabilities are infinite

## U l F S 2 2 9 ٦ P

perceived truth MoC 965 – relative truth potential MoC 1,480